# **South Dakota Housing for the Homeless** Consortium Quarterly Meeting, June 18, 2019 Oacoma, SD www.housingforthehomless.org

South Dakota

SDHHC Meeting Agenda **SDHHC Current Statistics & Reports Coordinated Entry System Review 2019 Point-In-Time Count 2019 CoC HMIS NOFA Competition Committee Reports and Sign-up PAC Elections** 

ののないないないないたます。そ

## 2018 HUD System Performance Measures

- Measures performance of SD coordinated response to homelessness
- Competitive element for CoC Competition
- •2018 FY Report was improved over-all!

2018 HUD System PM - Report					
<b>Destination</b> <b>Error Rate %</b>	ES%	TH %	PSH – OPH %	<b>R-RH %</b>	Street Outreach %
FY 2014-15	73	60	39	18	100
2015-16	70	43	9	8	88
2016-17	16	4	16	4	3
2017-18	0.5	0	2.5	0	0

TO A REAL PROPERTY AND A REAL PROPERTY OF A REAL PROPERTY AND A REAL PROPERTY A

Length of Time Homeless - Bed Nights	FY 2017	FY2018	Difference In Days
Persons in ES	94	66	-28
Persons in ES,& TH	199	125	-74

Project Types – Returns	% Return >6 months	% Return 6-13 months	% Return 13-24 Months	% return 2 years
Exit ES	<b>16%</b>	<b>6%</b>	<b>5%</b>	<b>27%</b>
Exit TH	<b>8%</b>	1%	3%	12%
Exit PH	<b>6%</b>	<b>2%</b>	<b>4%</b>	12%
Total Return to Homeless	11%	<b>4%</b>	<b>4%</b>	20%

Change in Total Income - Adult Stayers	FY 2107	FY 2018	Difference
Percentage Increased Total Income	21%	41%	20%
Change in Earned Income - Adult Leavers	FY 2107	FY 2018	Difference
Percentage who Increased	15%	17%	<b>2%</b>



#### 2019 Point-In-Time (PIT) Count

- Count Date: Tuesday, January 22, 2019
- Statewide effort
- Multiple agencies & volunteers working together



- Challenges Matching PIT & HIC – Literal Homeless • <u>Sheltered Homeless Survey</u> – Drop down choice for organization & project, ES or TH Projects
- <u>Unsheltered Observation Tally</u> used when it is not possible or safe to administer survey
- Not Literally Homeless HUD Defined
- Paper Surveys accounted for 50%

### 2018 & 2019 PIT Data Comparison

- 2018 PIT Count
- •Statewide: 1,159
- •Rapid City: 385
- •Sioux Falls: 374

- 2019 PIT Count
- •Statewide: 995
- •Rapid City: 322
- •Sioux Falls: 334
- •Statewide Veteran: 110•Statewide Veteran: 66

#### 2018 & 2019 PIT **Data Comparison** 2019 PIT Count 2018 PIT Count Sheltered: 874 Sheltered: 761 •Unsheltered: 285 Unsheltered: 234

#### 2019 CoC NOFA Prep Tips

- 1. HUD Exchange <a href="https://www.hudexchange.info/">https://www.hudexchange.info/</a>
- 2. Read 2019 HUD NOFA, begin process now
- 3. Follow SDHHC ranking tool/timeline
- 4. Obtain HUD guidance & use
- 5. Access E-snaps ASAP practice navigating System
- 6. Applications complete, accurate, & on-time

#### 2019 CoC New Project Search

- 1. Bonus opportunities
- 2. Funding is competitive
- 3. Reallocation possible HUD encouraged
- 4. New & innovative
- 5. Consider GAPS in community
- 6. Consult with SDHDA staff
- 7. Start now, describe goals, review options, plan

THE REAL PROPERTY AND A STATE OF THE STATE O

## **SDHHC Committee Reports**

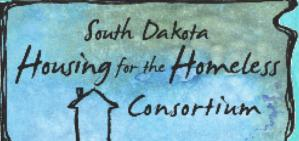
- PAC
- Youth
- Veteran
- HMIS
- CES
- Point-in-Time
- Native American



#### **SDHHC EVENT Calendar**

•Coordinated Entry System - Annual Training •July 9-10, Pierre

•SDHHC Quarterly Meeting •September 3, Pierre




## **South Dakota Housing for the Homeless Consortium**

## PAC Breakfast Meeting 7:25 AM Wednesday, June 19, 2019

#### 2019 PAC Elections 6 PAC positions open

#### 3 Full - 4 Year Terms


#### **3 Partial Terms**

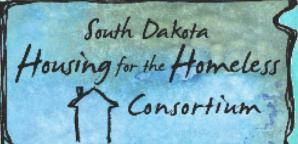


**PAC Election Targets Two members from Rapid City** 

**Two Members from Sioux Falls** 

Two members from areas outside Rapid City and Sioux Falls





# South Dakota Housing for the Homeless Consortium

**PAC Elections** 

